





GAS SYSTEM HYDRAGS

The gas installation system that sets new standards.

Witzenmann GmbH

Östliche Karl-Friedrich-Str. 134 75175 Pforzheim, Germany Phone +49 7231 581 - 0 Fax +49 7231 581 - 820 wi@witzenmann.com www.witzenmann.com



As a development partner of the international gas industry, we have already implemented innumerable innovative product solutions. This is thanks to the proximity of our development engineers to the market, and because we have kept ahead of the competition in terms of new developments ever since inventing the flexible metal hose more than 150 years ago.

In order to continue setting the standards in the industry, we not only operate our own development centre but also an extensive test facility in line with international standards.

This guarantees high quality and satisfied customers – and has made us the European market leader in the gas sector and beyond. Our flexible metal hoses and compensators for gas applications are used in their millions all over Europe, and have established an outstanding reputation for trouble-free, safe operation.

To discover more about our expertise in flexible gas hoses, visit: www.witzenmann.de



HYDRA products comprehensively meet the requirements for an extremely wide range of international standards and Europe-wide accreditations. This offers reliable proof of quality and safety, even for gas applications.



UNIQUE. SMART. HYDRA GS!



The Witzenmann HYDRA GS gas system is a genuine innovation for the gas installation market. What's new about it? The absolutely simple technology for making the connection between the gas carrying flexible hose and the fittings. This is done using a special hydraulic tool, which is light, fits perfectly in the hand and is easy to operate. As a result, it is possible to work for longer without fatigue.

With the jacketed stainless steel corrugated hose allowing fast and flexible pipe routing, the HYDRA GS system makes it possible to achieve levels of quality in handling and installation which have never been equalled before.

The line

The key points of the entire system are its operating efficiency and easy handling. A vital component of this is the jacketed corrugated stainless steel flexible hose. It is semiflexible and is delivered on the roll. The rolls can easily be carried to the installation site on the fitter's shoulder.

The line can be adapted to various corners, openings and recesses simply by bending by hand. Approved in accordance with European` standard EN 15266, HYDRA GS meets all the requirements for safe and long-lasting application.

The Assembly Case (or The Tool Kit)

All the components required for installation are clearly laid out and accommodated in one case. Compact and light, the HYDRA GS assembly case offers a decisive handling benefit compared to conventional systems.

The Case Contents

- Axial pressing tool
- 4 Pull rods (DN 16, DN 20, DN 25, DN 32)
- Corrugated tube cutter
- Expansion head
- Charger
- Adhesive tape

HYDRA GS TECHNICAL DETAILS

Case contents



Approvals



Technical data

Carrying case

- Weight of the overall system: 6.3 kg
- Weight of the hydraulic tool: 2.1 kg
- Case dimensions (HxWxD): 41 cm x 50 cm x 12 cm

Line

- Diameter ranges: DN 16 to DN 32
- Available length on roll: 10 m to 50 m
- Roll weight: 3.3 kg to 13 kg

The Advantages

Lightweight!

- Up to 50 m can be installed from the roll in one piece
- Axial pressing tool for assembly is significantly lighter than comparable tools
- Light, jacketed stainless steel corrugated flexible hose from the roll so handling could scarcely be easier
- The light weight means that overhead work can easily be carried out

Fast!

- Quick assembly of fittings 7 seconds max.
- In just a few steps, the flexible hose is cut to the required length, equipped with the proper fittings and simply bent by hand to adapt to recesses, corners or openings.
- Fittings for bends (90° and 45°) are not required
- The light weight and compact packaging method of the flexible hoses means that transport by a single person is effortless.

Economical

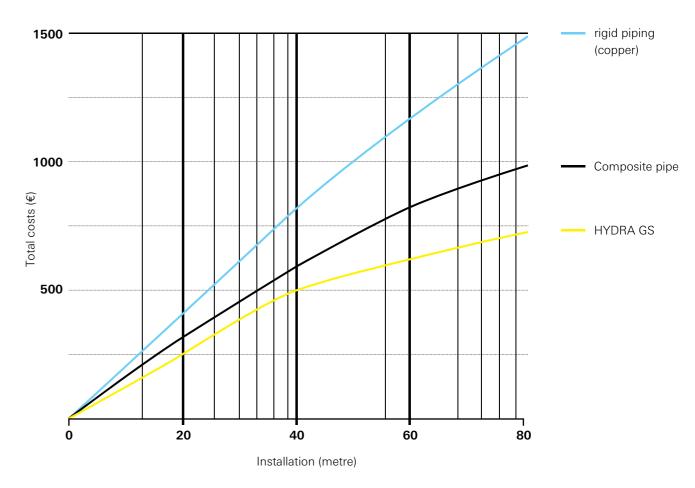
- Cost and logistical advantages accrue with increasing project scale. They result from light packaging units, straightforward handling and simple assembly.
- No intensive training required
- Payback within a short time



HYDRA GS IN COMPARISON

Example of Installation

Installation of a gas line on the ground floor, point-to-point installation, new building.



Summary

HYDRA GS offers particular advantages compared to existing systems on the market

- For long installation distances
- For renovations
- For angled pipe geometries because of easy pliability
- For mounting in ducts with difficult access

HYDRA GS THE FITTINGS

Threaded nipple DN ID no. 16 <1058086> 20 <1058092> 25 <1058117> 32 <1058119>


T piece	DN	ID no.
	16/20	<1053244>
	25	<1053237>
	32	<1052764>

Coupling	DN	ID no.
	16	<1079767>
	20	<1079769>
	25	<1079771>
	32	<1079772>

T-piece with reducer	DN	ID no.
	DN 25 to DN 16/20	<1062085>
	DN 32 to DN 25	<1062080>

D-4-4in n n	DN	ID
Rotating connection	DN	ID no.
	16	<1057985>
	20	<1058051>
	25	<1058056>
	32	<1058059>

T-piece with 2 reducers	DN	ID no.
Sam	DN 25 to DN 16/20	<1062087>
	DN 32 to DN 25	<1062084>



HYDRA GS ACCESSORIES AND MORE



	16	<1052549>
	20	<1052556>
	25	<1052560>
	32	<1052562>

Strap

DN

32

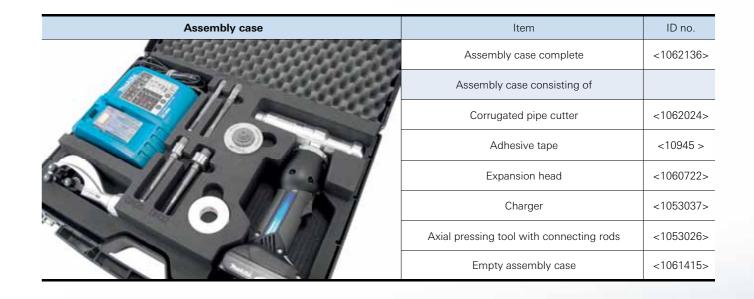
ID no.

<1052521>

<1052527>

<1052528>

Earth clamp	DN	ID no.
IA.	16	
	20	-10E1000-
	25	<1051809>
	32	



HYDRA GS STRAIGHTFORWARD ASSEMBLY

Learned in 3 minutes – the system is self-explanatory



1. After measuring the section to be installed, cut the flexible hose from the reel with a surplus of about 5 - 10 cm.



2. Widen the flexible hose.



3. Insert the pull rod into the HYDRA GS axial pressing tool, with the mounted fitting.

HYDRA GS STRAIGHTFORWARD ASSEMBLY

Learned in 3 minutes – the system is self-explanatory



4. Push on the flexible gas hose.



5. Remove the fitted flexible hose.



6. Wrap around with adhesive tape.